Restorative Endodontics™

EndoSequence

Precision Endodontic System[™] SO SOPHISTICATED ITS SIMPLE.[™]

By Your Side in Dentistry





CONTRACT OF

To order call 800.841.4522 or fax 888.610.1937. In Canada call 800.363.3838 or fax 866.330.4454. Visit our website at BrasselerUSA.com



Scientifically Tested. Clinically Proven.

When selecting an endodontic shaping instrument several key performance factors must be considered. Brasseler believes that EndoSequence is the most popular file in North America* because it exhibits the best combination of the following desirable characteristics:

DEBRIS REMOVAL / CUTTING EFFICIENCY

Patented Alternating Contact Point[™] design

- File remains centered in the canal as the cutting edges engage with the dentinal wall at opposing intervals.
- File is never fully engaged with all sides of the canal wall so debris is carried coronally in a wave-like fashion (compare to reciprocating systems which push debris apically).**

Triangular cross section, sharp cutting edges and a large chip space.

• Allows for efficient debris removal.

SAFETY

Patented Precision Safety Tip

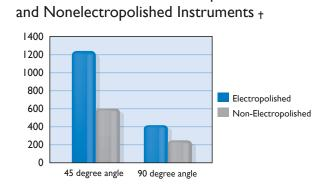
- Non-cutting at tip but fully active at D1.
- Reduces the chances of perfing or ledging.

RESISTANCE TO CYCLIC & TORSIONAL FATIGUE

Rotation to Fracture for Electropolished

Proprietary Electopolished Finish:

- Many surface or heat annealing treatments improve a files resistance to cyclic fatigue but drastically reduce the files resistance to torsional stress. What good is a file that performs well in a cyclic fatigue test if it is dull and unwinds without warning (a major "length control" concern)?
- Brasseler files are the only files in North America that are electropolished. This proprietary surface treatment has been proven time after time to improve the EndoSequence file's resistance to cyclic and torsional fatigue.***











Vortex® Non-Electropolished

	ł
A TOTAL PROPERTY AND	1
	1
0.0	1
	ł
AA	1
and the second and a second	ł
	ł

Twisted File® Non-Electropolished

 \ast Based on Brasseler's internal sales and available data from all major US distributors.

** Recipricating File Debris Extrusion: Apically Extruded Debris with Reciprocating Single-File and Full-Sequence Rotary Instrumentation Systems. JOE, Vol 8, Issue 6, June 2012, 850-852.

+Anderson M, Price J, Parashos P. Fracture Resistance of Electropoloished Rotary Nickel-Titanium Endodontic Instruments. Journal of Endodontics, 2007; 33, 1212-1216.

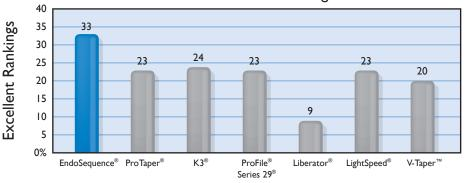
BonaccorsoA, Trip TR et al. Pitting Corrosion Resistance of Nickel-Titanium Rotary Instruments with Different Surface Treatments in Seventeen Percent Ethylenediaminetetraacetic Acid and SOdum Chloride Solutions. JOE 2008; 34: 208-211.

Kobayashi C, Suda H. Durability of Nickel-Titanium Files in Curved Canals. JOE 2004; 30: Abstract 284.

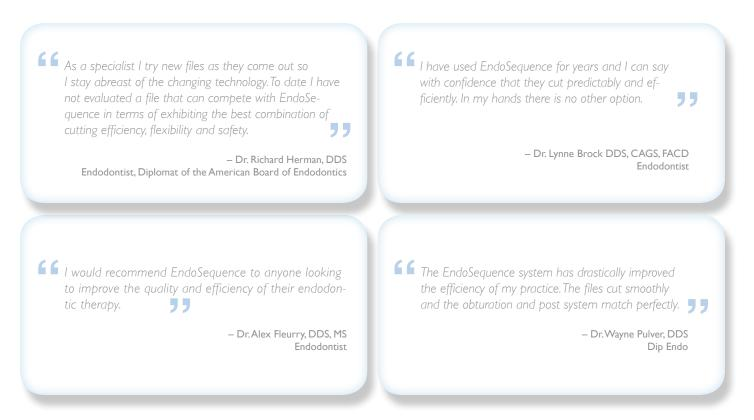
A recent study review in the Journal of Endodontics concluded that all known benchtop test protocols fall short of evaluating all of the key performance characteristics for endo shaping instruments^{*}. No test protocol predictably evaluates all of the following characteristics:

- Cutting efficiency (removal of debris away from the apex)
- Safety (non-perfing, non-ledging and non-transporting)
- Resistance to cyclic fatigue (file separation)
- Resistance to torsional stress (file separation and deformation/unwinding/lengthening)

The following clinical evaluation provides the strongest evidence that the EndoSequence file provides the best combination of all key performance characteristics:



Collecting input from 472 practicing dentists, 90% of those who evaluated the EndoSequence file ranked its overall performance as "excellent", "very good" or "good". Of the 8 brands evaluated, EndoSequence received 38% more "excellent" votes than the next closest competitor!**



* A Review of Cyclic Fatigue Testing of Nickel-Titanium Rotary Instruments. Plotino G et al, Journal of Endodontics. Vol 35, Number 11, November 2009 ** Complete source of information available upon request.

Clinical Evaluation of Endo Cutting Instruments

EndoSequence[®] is the Only Endodontic System to be Fully Synchronized from Instrumentation through Obturation and Post Placement!

EndoSequence Philosophy:

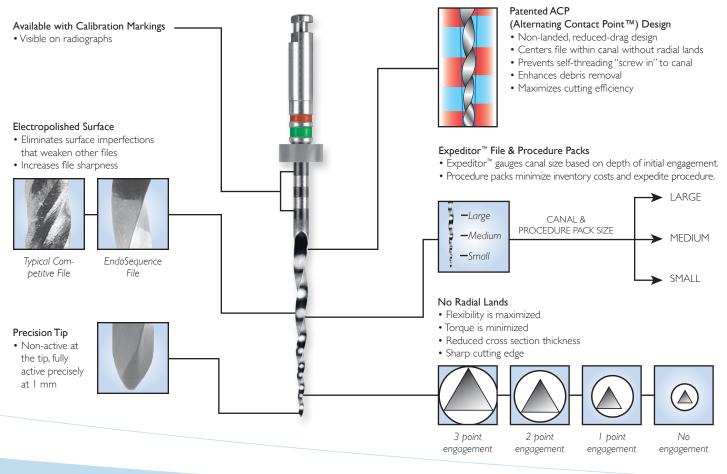
- The restoration of an endodontically treated tooth begins at the apex.
- The cleaning and shaping instruments should preserve, to the greatest extent possible, the structural integrity of the tooth.
- The obturation materials should act as a conduit, not an inhibitor, to a successful long term restoration.
- When a post is necessary, it should not put undue stress on the root. It should have a similar modulus of elasticity to that of dentin and it should match the shape created by the last instrument used to shape the canal.
- The system should be as efficient as possible but the long term prognosis of the tooth trumps simplicity.



The Patented EndoSequence® File Design

TAKE THE ENDOSEQUENCE CHALLENGE: COMPARE THE ENDOSEQUENCE FILE TO YOUR CURRENT FILE, AND IF YOU DON'T PREFER ENDOSEQUENCE, WE WILL GLADLY PROVIDE YOU WITH A FULL REFUND.

Countless competitors have tried circumventing our patents in the hope of rivaling the cutting efficiency and safety of the EndoSequence file. Their efforts, while flattering, always fall short. EndoSequence is the only file in the world that contains all of the following features:



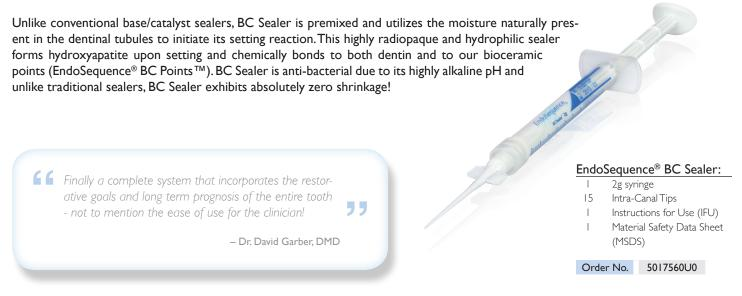






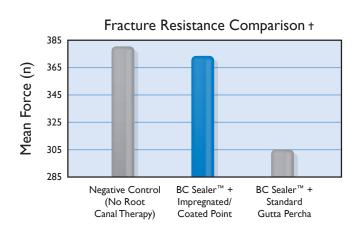
BC Obturation System[®]

The "State-of-the-Art" in Endodontic Obturation Has Changed!



Restorative Endodontics[™]

A recent study concluded that EndoSequence BC Sealer, when used in conjunction with our biocermic points, actually strengthens the root to a fracture resistance comparable to that of teeth that have not undergone root canal therapy!+





BC Obturation Kit .04 Taper: (Also available in .06)

- I BC Sealer
- 15 Intra-Canal Tips
- I Assorted BC Points Wheel (.04 Taper)
- I Instructions for Use (IFU)
- I Material Safety Data Sheet (MSDS)

Order No. 5019504U0

BC Points Replacement Packs

Available in size 15-80 (.04), 15-50 (.06) and BC Pellets

Scan this QR code for a step-by-step tutorial for the

Endosequence shaping and obturation technique.

Note: BC Sealer and BC Points are suitable for warm and cold obturation techniques.

🗭 Video Tutorial

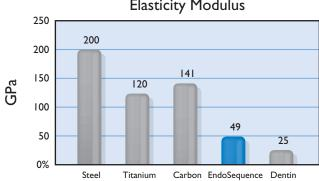




Everything You Love About Cast Posts But at a Fraction of the Cost and With Zero Hassle!

FEATURES

- Drill-free system: Post matches the shape created by the EndoSequence Files. Similar to a cast post!
- High Zirconia content (68%) gives increased strength
- Low modulus of elasticity (49GPf) promotes natural movement of surrounding tooth structure
- · Factory silanation ensures proper chemical and micro-mechanical bonding for dual and light cure resins
- High radiopacity for crisp post-op radiographs
- White composite fiber composition ideal for highly esthetic restorations
- Received an excellent rating on a survey conducted by a nationally recognized third party product evaluation company.*



Elasticity Modulus

EndoSequence Posts (5/Pack)



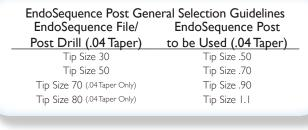
TECHNIQUE

• Simply burnout the neccessary amount of gutta percha or pre-cut the cone to create the desired apical plug.

Video Tutorial

Scan this QR code for a step-by-step tutorial for the Endosequence post placement technique.





K0165 EndoSequence[®] Post Starter Kit (.04 Taper):

5 ea. (sizes .50	D-I.I) Endo	EndoSequence Posts (.04 Taper)		
2	Dout	Double Ended Burnout Pluggers (.04 Taper)		
I	Unive	Universal Finishing Diamond**		
I	Hanc	Hand Driver		
I	I Instructions for Use (IFU)			
Ouden Ma	5015722110			
Order No.	5015623U0			



* Survey results available upon request.

** Diamond is used manually in a watch-winding motion to remove any gutta percha tags and/or sealer from canal wall prior to applying bonding agent and EndoSequence® Core Build-Up Material™

EndoSequence²[°]

Features:

- Smallest Head in the Industry
- Cordless
- 5 Programmable Settings
- Auto Reverse
- Torque Control
- Speed Range: 200-1,000 rpm
- AAA Rechargable Batteries
- | Year Warranty
- * Set Includes Motor, Head, Charging Base

Order No. 5021327U0

The Complete EndoSequence[®] System



EndoSequence® Starter Kit: (Shown above. See contents below)

5

5

5

- 5 Expeditor .04 Taper, 21/16mm (4/pk)
- 5 Small/Extra-Small .04 Taper, 21 mm Asst (4/pk)
- 5 Small/Extra-Small .04 Taper, 25mm Asst (4/pk)
- 5 Small/Extra-Small .04 Taper, 31 mm Asst (4/pk)
- 5 Medium .04 Taper, 21 mm Asst (4/pk)
- 5 Medium .04 Taper, 25mm Asst (4/pk)
- 5 Medium .04 Taper, 31 mm Asst (4/pk)
- 5 Large .04 Taper, 21 mm Asst (4/pk) 5
- Large .04 Taper, 25mm Asst (4/pk)

- Large .04 Taper, 31mm Asst (4/pk) Extra-Large .04 Taper, 21 mm Asst (4/pk)
- Extra-Large .04 Taper, 25mm Asst (4/pk)
- KontrolFlex Stiff K-File .08 Taper, 25mm (6/pk) 5
- 5 KontrolFlex Stiff K-File .10 Taper, 25mm (6/pk)
- 5 KontrolFlex Stiff K-File .15 Taper, 25mm (6/pk)
- 5 Gates Glidden Asst, 50-150mm (6/pk)
- K000032 EndoSequence Access Kit
- K01652 EndoSequence Post Starter Kit (.04 Taper)

Order No. 5019354U0

- BC Points Asst Wheel .04, 15-60mm
- EndoSequence Canal Clean (100mL)
- EndoSequence Lubricant
- EndoSequence BC Sealer
- EndoSequence Chairside Guide
- Real World Endo / EndoSequence DVD

EndoSequence® Introductory Kit: (Not shown above. See contents below)

- Expeditor .04 Taper, 21/16mm (4/pk) 2
- 2 Small/Extra-Small .04 Taper, 25mm Asst (4/pk) 3 Medium .04 Taper, 25mm Asst (4/pk)
- 2 Large .04 Taper, 25mm Asst (4/pk)
- BC Points Asst Wheel .04, 15-60mm Т
- EndoSequence Fiber Post Kit .04 Taper EndoSequence BC Sealer
- EndoSequence Chairside Guide
- Real World Endo / EndoSequence DVD
- EndoSequence Instructional Info

- - - Order No. 5023032U0
 - EndoSequence Instructional Info
- * Handpiece sold separately

EndoSequence

Strong and Versatile

- · Fiber reinforced, high filler content formula provides optimal strength.
- Dual purpose: Balanced viscosity allows it to be used as a core build-up and post cement.
- Dual cure
- Convenient syringe or cartridge delivery.
- Core Build-Up/Post Cement Received an excellent rating on a survey conducted by a nationally recognized third party product evaluation company.†



A2:

Simulates natural

dentition



of margins

Packaging Unit Order No.

3 A2 syringes, 2 white syringes, 25 tips 5013885U0



Lubricant



Active Ingredients:

- EDTA: 15% • Urea Peroxide: 10%
- Packaging UnitOrder No.Three 3g Syringes5015119U0



Active Ingredients:

- EDTA: 3%
- Cocoamphodiacetate (surfactant)
- Benzalkoniumchloride (anti-bacterial)

Packaging Unit	Order No.
100 mL	5013409U0

100 mL	5013409U0		
250 mL	5013410U0		



KontrolFlex[™]

K-Files

•	Calibrated	with	stops	for	length	measurement

- Manufactured of high quality stainless steel
- Optimal combination of strength and flexibility
- Only K-Files available in 19 mm length

STANDARD K-FILES (6/PACK)





To order call 800.841.4522 or fax 888.610.1937. In Canada call 800.363.3838 or fax 866.330.4454. Visit our website at BrasselerUSA.com

Size	Stiffness	Length	
15-80	Standard	19*, 21, 25, 31	
06-15	Stiff	21,25	
* 19 mm is available in 06-15			

STIFF K-FILES (6/PACK)

Compare to C-Files™



*†*Survey results available upon request.

ProFile®, ProTaper®, Series 29®, K3®, LightSpeed®, Liberator®, V-Taper™, WaveOne®, Vortex®, Twisted File® and C-Files are not registered trademark of Brasseler USA. EndoSequence®, BC Sealer™, BC Points™ and BC Obturation System™ are trademarks of Brasseler USA.

By Your Side in Dentistry

